

Your property has just been upgraded!

When it has to work.

Soon, you'll have the possibility to use your mobile phone as a versatile key that grants you access to the doors within your building.

Here is what you need to do:

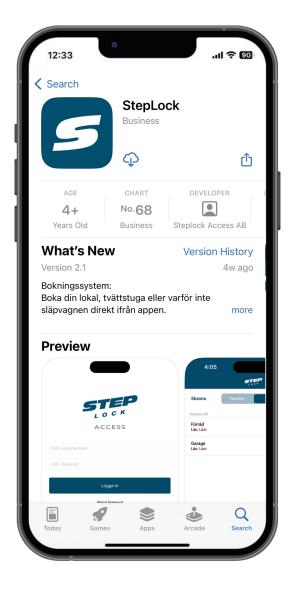
- Download the StepLock app from the App Store or Google Play.
- Create an account within the app.
- To create an account, you will need an activation code. You will receive this code via email from your landlord or building manager.





Download the StepLock app from the App Store or Google Play.

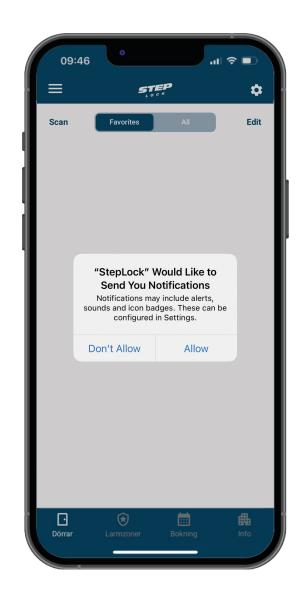








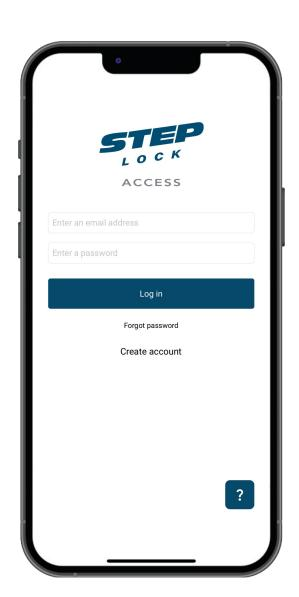
Grant required permissions requested by the app.







Click "Create account" to register you phone.



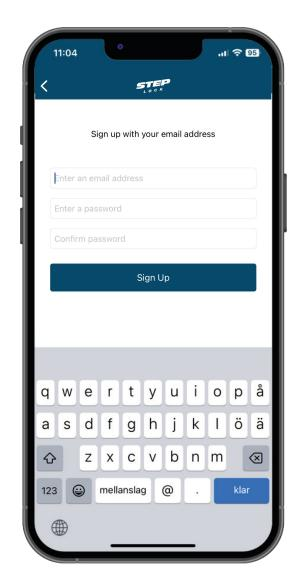




Enter your email address and create a password.

Then, press "Sign Up".

Please note that your password is personal. Do not share your password.

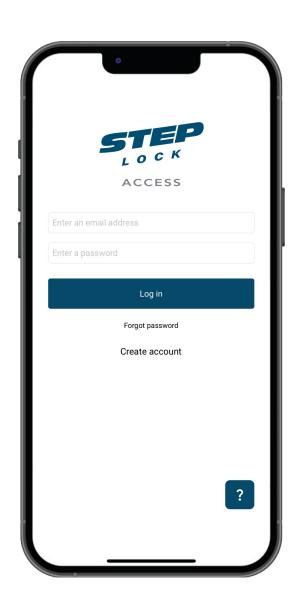






Enter your email address and password.


Then, press "Log In".







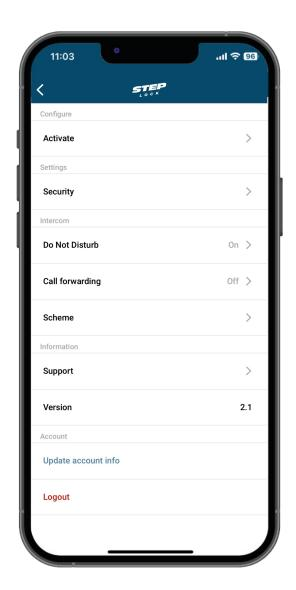
Click on the gear icon in the top right corner.







Click "Activate" at the top of the menu.



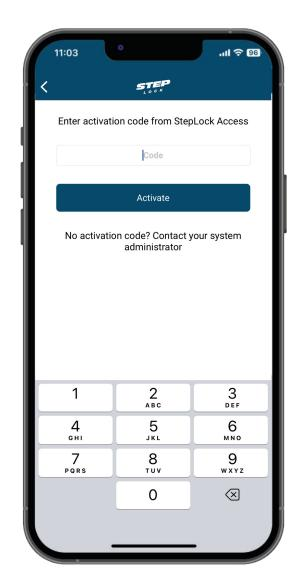




Enter the activation code you received via email.

Then, click "Activate".

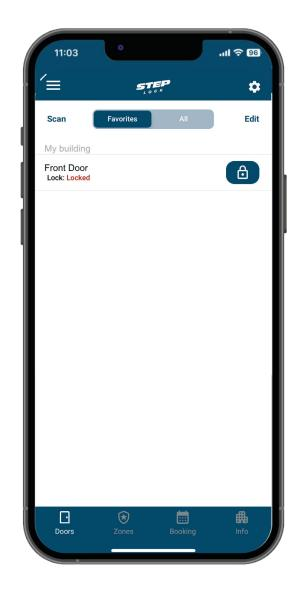
If you haven't received an activation code, please contact your landlord or buildning manager.







Click on the blue lock icon to open the door.





Now you are all set and can start use your mobile as your digital key!

When it has to work.

If you have any questions or need assistance, please contact your landlord/buildning manager or your distributor.

Distributor contact information:

[Provide distributor's contact details here].